

## **DUO 57**

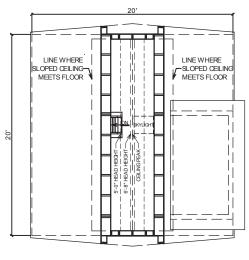
## Square Footage

 Lower Level

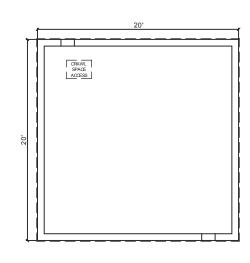
 Main Level
 287

 Upper Level

 Total
 287



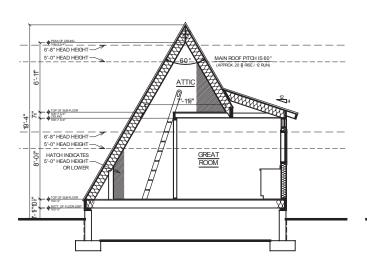
20' 14'-4" 2'-10" 14'-4" 2'-10" 14'-4" 2'-10" 14'-4" 2'-10" 14'-4" 14'-4" 1-10" 14'-4" 14'

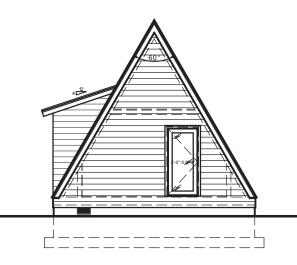


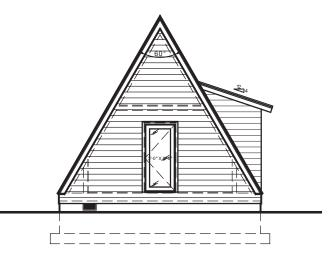
UPPER LEVEL FLOOR PLAN

MAIN LEVEL FLOOR PLAN

CRAWL SPACE PLAN NOT TO SCALE







BUILDING SECTION
NOT TO SCALE

REAR ELEVATION NOT TO SCALE

FRONT ELEVATION
NOT TO SCALE